

SKY FACTORY ILLUSIONS OF NATURE™

A unique fusion of art, cognitive science, and digital technology, Sky Factory's *illusions of nature* provide architects, designers, and other professionals with a unique resource:

A research-verified design palette to transform enclosed interiors into genuine restorative spaces for human wellness

And by restoring a connection to beauty, space acquires a healing dimension

Leveraging the healing power of multisensory imagery woven into an architectural context, Sky Factory's craftsmanship alters our perception of enclosed interiors by engaging our physiology in a universal experience of nature—the "Relaxation Response."

OPEN SKIES IMAGE TECHNOLOGY™

Unlike standard commercial photography, this artistic framework evokes embedded spatial reference frames—multisensory imagery that our memory readily identifies—which engage areas of the brain involved in spatial cognition (depth perception).

First studied at Texas Tech University's Neuroimaging Institute, this framework engrosses the observer in a nature illusion that has been the subject of multiple international awards for its exceptional scholarship in research design.





ASPIRE LUMINOUS SKYCEILINGS™

Sky Factory Luminous SkyCeilings are the world's only research-verified virtual skylights. Because SkyCeilings are designed to faithfully reproduce the rich saturation and subtle visual stimuli of real skies, they are the ideal biophilic design solution for enclosed interiors.

Modular and easy to install, Aspire SkyCeilings are available in a wide array of rectangular shapes with two industry standard ceiling tile sizes—2' x 2' (60cm x 60cm) and 2' x 4' (60cm x 120cm).

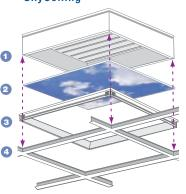
Features

- Daylight-balanced light for human wellness
- Energy-efficient lighting system
- Affordable durabiliy
- Full technical support
- Vast image selection



Aspire Luminous SkyCeilings are ideal to connect isolated interiors to a therapeutic view to nature.

Elements of a Luminous SkyCeiling



- **1 LED lighting Systems** (2 types) provide uniform daylight-quality light
- SkyTiles™ Durable, translucent photographic panels
- Elevators Architectural reveals that enhance perspective
- Ceiling Grid SkyCeilings work on client provided standard or custom grids

866.759.3228



REVELATION SKYCEILINGS™

Sky Factory's Revelation SkyCeiling, with its large, self-supporting gridwork, provides the most engaging biophilic illusion-of-sky available—transforming the larger rooms and higher ceilings found in deep-plan enclosed interiors into beautiful, healthier, and more restorative environments.

The enhanced dimensions and angled profile of the Revelation SkyCeiling make it an ideal architectural feature for the higher ceilings found in most healthcare, clinical, and public spaces. In ceilings greater than 9' (2.7m) in height, the Revelation SkyCeiling creates a captivating, geometrically sculpted portal to nature.

Features

- Self-supporting framework
- Available in 5 standard sizes
- Architecturally sculpted reveal
- Custom panels available
- Ideal for public spaces









Revelation SkyCeilings reduce acute stress and anxiety.

The deeper, angled profile of the faux skylight framework enhances the illusion of depth.

SKY FACTORY STUDIO™ CUSTOM INSTALLATIONS

YOUR CREATIVITY AT WORK



Whether you have a pencil sketch on a napkin or a 3D model, our team has a wealth of experience to bring custom designs to life.

VAST SEAMLESS SKIES

Unlike anyone else in the business, we are not limited in scale or scope. Our proprietary library allows our clients the freedom to create seamless *illusions* of sky of any size. Whether you envision a 350-foot interior corridor or multiple skylights featuring segments of the same master image, we can go as large as your interior space demands.

BEST SELLING DESIGNS



We also offer a range of custom Circular and Elliptical Luminous SkyCeilings that cut down on design time while still delivering

the aesthetic appeal of a curved perimeter.

When I saw the image, it looked three-dimensional to me.

~ M.P. Manager, Radiation Oncology, Covenant Cancer Treatment Center







MEET OUR SKY DESIGNERS



Skilled at creating *illusions* of nature and open sky, our artists and design team enable architects to shed the restrictions inherent in structural space.

Sky Designers help creative professionals alter occupants' perception of enclosed environments with multisensory views to nature that generate a genuine experience of relief.

By restoring a healing sense of place to isolated interiors, any building can gain the restorative attributes of *illusions of nature* for tenants and other occupants.

QUALITY USA CRAFTSMANSHIP



All our installations are designed and manufactured in our studio in


Fairfield, Iowa. We strive to source local materials and ship all over the world.

Sky Factory products are extremely useful in deep plan areas that don't have access to natural light or views to nature.

~ R.B., Principal and Healthcare Studio Director WBRC Architects/Engineers











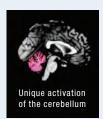


6 skyfactory.com 866.759.3228

PIONEERING PEER-REVIEWED SCIENTIFIC RESEARCH



THE NEUROARCHITECTURE OF ILLUSIONS OF NATURE



In 2014, Texas Tech University published a paper on the effects of Sky Factory's multisensory *Open Sky Compositions* using brain imaging

technology. Analysis of the brain maps indicated the *Open Sky Compositions* shared all of the characteristic neural activations of positive images while activating several other unique brain regions. Of particular interest were those found in the cerebellum.

"Brain activation of the cerebellum is often associated with aspects of spatial cognition, in particular the experience of extended space," said neuroscientist Dr. Michael O'Boyle.

Reduction of Stress and Anxiety

In 2015, Texas Tech University published a second study that examined the impact of Luminous SkyCeilings on acute stress and anxiety in a medical-surgical inpatient unit at Covenant Health Hospital in Lubbock, TX.



The single-blind study found a difference in Acute Stress by more than half (53.40%) and a difference in Anxiety by more than a third (34.79%) in patients assigned to experimental rooms where the *illusions of sky* were installed.

Neural Correlates of Nature Stimuli: an fMRI Study

In 2017, the *Environmental Design Research*Association conferred on this pioneering study on neuroarchitecture its prestigious
Certificate of Research Excellence (CORE).

EDRA's CORE recognition is awarded to published, peer-reviewed studies whose rigorous and impactful practice-based design research sparks innovation and promotes best practice in environmental design.

Even 30 years since Roger Ulrich's landmark study on the therapeutic effects of a window view to nature in patient environments, no one has yet explored the neural correlates of multisensory nature imagery.

The possibility that nature stimulus can be designed to evoke a multisensory illusion (a visual and spatial experience) has noteworthy implications. Images perceived as biophilic illusions can reasonably be expected to hold more robust restorative benefits than standard representational images simply on account of their deeper impact on our organs of perception. This constitutes a stimulating proposition with considerable design impact for health and sustainability.



On the eve of its publication, the study earned the Best International Research Project Award at the 2014 Design & Health International Academy Awards.

THE RESTORATIVE IMPACT OF PERCEIVED OPEN SPACE A SKY FACTORY WHITE PAPER



This paper explores the impact of deep plan buildings on human performance. It analyzes the role circadian light and perceived open space play in shaping cognitive function, as well as how our psycho-physiology changes in response to different interior environments.

The paper also explores how our sensorimotor system and our memory share the same neural pathways that perceive and map our surroundings, making our memory a neural repository of *spatial reference frames*—visual perspectives that we instinctively recognize.

By reviewing the malleable nature of human perception and how multisensory illusions can be incorporated into architectural settings, the reader gains a deeper insight into how biophilic design technologies enable deep plan buildings to minimize their deleterious impact on occupants during the long lifecycles typical of today's buildings.

8 skyfactory.com 866.759.3228

WHAT IS BIOPHILIA?

Coined by Erich Fromm in 1964 to describe a psychological orientation toward living systems, "biophilia" defines our connection to the natural world.

Humanity's innate, genetic-based need to affiliate with nature and other living organisms was first proposed by Harvard biologist Edward O. Wilson in his book, *Biophilia* (1984). Wilson argued that experiencing diverse natural environments and climates strengthens and nurtures our psycho-physiological well-being.

BIOPHILIA HYPOTHESIS

In *The Biophilia Hypothesis* (1993), Wilson and Stephen R. Kellert further proposed that man's genetically encoded predisposition for engagement with nature must be restored to support the psycho-physiological well-being of individuals and society alike. Urbanization in the 20th century has been responsible for our dwindling connection to natural ecosystems, a trend we must reverse by redesigning cities as extensions of the natural environment.

EVIDENCE-BASED DESIGN

Also in 1984, healthcare design researcher Roger Ulrich published an influential study showing that patients in rooms featuring windows with views to nature healed faster than patients in rooms without them. The natural environment's role in healing then became central to the rising field of evidence-based design (EBD). In 30 years, EBD in healthcare has experimentally validated the biophilia hypothesis.



BIOPHILIC DESIGN

In 2008, Stephen R. Kellert, co-editor of the seminal book, *Biophilic Design*, along with Judith Heerwagen and Martin Mador, defined the theory, science, and practice of bringing buildings to life.

Bringing together experts from every field, *Biophilic Design* recognizes the critical impact of nature on human health, performance, and well-being.

Among its fundamental tenets in the design of buildings fit for human occupancy are ample daylighting, green spaces, and beautiful views to nature.

ILLUSIONS OF NATURE

Roger Ulrich's landmark study on patient rooms with views to nature noted that realistic nature simulations can also elicit the beneficial "relaxation response" that is triggered by genuine views to nature.

Sky Factory's *illusions of nature* are designed to deliver beauty and a consistent experience of vastness that deepens biophilic engagement, the innate mental and physical comfort we feel when we bask in spacious natural environments.

Unlike backlit photography that is representational in nature and subject to interpretation, illusions take shape in the mind. A skilled illusionist can assemble discrete visual cues in such a way that our habits of perception cannot help but reach an extraordinary conclusion.

All the mighty world
Of eye and ear, both what they half-create,
And what perceive.

~ William Wordsworth



HEALING ENVIRONMENTS FOR POSITIVE OUTCOMES

PATIENT-CENTERED RADIOLOGY

Sky Factory pioneered the 1st RF-free LED lighting system for MRI sky image ceilings. Our research-based installations are healthcare's leading choice to reduce patient anxiety and claustrophobia while improving MRI procedure efficiency and accuracy.

EVIDENCE-BASED SKYCEILINGS

Going beyond positive distraction, Sky Factory's *illusions of sky* are designed to immerse the observer in a simulated view to open skies that facilitates treatment by providing deep relaxation.

Unlike competing systems, our award-winning *Open Sky Compositions* engage areas of the brain involved in spatial cognition, creating a visceral experience of open space that is restorative and deeply therapeutic for patients and medical staff.





Luminous SkyCeilings calm patients with credible simulations of open skies

When you walk into the room, you get an openness feeling. You don't feel you're in a medical setting. You walk in and it's very comforting.

 \sim S.M., Director of Diagnostic Imaging, Northfield Hospital





Enclosed clinical interiors lose their claustrophobic effect with a properly designed illusion of nature.



Our large format digital files allow you to create a single, continuous illusion of sky no matter how deep your interior space may be.



A variety of image panel sizes allow you to create dramatic spatial effects in rooms of every size and ceilings of assorted heights.

12 skyfactory.com 866.759.3228 13

R SUNRISE TO SUNSET: BIOMIMICRY FOR RESTORATIVE INTERIORS



Sky Factory's IRIS delivers our most powerful experience of biophilic engagement. IRIS computes the local diurnal and seasonal cycle for each installation in order to deliver a beautiful, real-time simulation of daylight.

Imagine—golden sunrise to cool noon and rosy sunset—IRIS mimics sunlight's atmospheric effect filtered through our Open Sky Compositions.

The result is the deepening of the biophilic input and the consequent "Relaxation Response" that occupants experience in enclosed interiors.

skyfactory.com

Unlike standard tunable lighting systems, which lack visual content with a meaningful connection to nature, IRIS triggers the visceral experience of perceived open space with an organic infusion of color and stunning images that enliven the senses with beauty.



Endowed with a *light intensity* algorithm that mimics the Heraclitean patterns inherent in natural daylight, IRIS'

subtle dance of color and light enhances mental alertness during the day while helping preserve melatonin rhythm (sleep onset) after sunset.



SKY FACTORY DIGITAL CINEMA ILLUSIONS OF NATURE

IMAGE, MOTION, SOUND—IMMERSIVE BIOPHILIA

Sky Factory's Digital Cinema products are a fusion of fine art and digital technology that provide a stunning new level of realism.

Hours-long, unedited, real-time sequences of extraordinary landscapes, seascapes, and sky views are delivered through the world's finest digital imaging technology.

Sky Factory's proprietary Digital Cinema content cannot be found anywhere else.

SKY FACTORY SKYVIEW™

is an illusion of real sky, a virtual skylight displaying the essence of nature's sky events in vivid, hourslong, Ultra HD sequences. This ceiling-mounted system uses a 4K precision monitor integrated into an architectural skylight framework to create a dramatic portal to open skies.

FEATURES

- Engaging skyward views
- Unedited, real-time sequences
- 5K source video
- Color-calibrated LED screens
- Professional-grade components



Sky Factory uses RED EPIC
Digital Cinema™ technology to
record SkyView, eScape™, and
eSea™ scenes.





DIGITAL CINEMA VIRTUAL WINDOW™

ESCape Sky Factory's eScape brings the dynamic beauty of nature—real-time moving images and sound—to interior environments. A high-tech illusion, eScape features a wall-mounted, vertically oriented Full HD monitor embedded in a full-size casing window to provide a breathtaking, simulated view to nature.

FEATURES

- Seasonal, tropical, or temperate nature scenes
- Unique, unedited panoramic views
- 5K source video
- Audiophile sound system
- · Custom trim finishes available

The high-definition video and sound creates a convincing illusion; I could believe I was in a room looking out at a beautiful landscape.

~ Henry Domke, MD and Nature Artist







DIGITAL CINEMA VIRTUAL AQUARIA™

ESea™ Sky Factory's eSea brings the visually soothing, psychophysiological benefits of aquariums without the demands of maintaining a real tank. Create an elegant and relaxing environment in waiting rooms and lobbies, daycare centers and lounges, restaurants or offices with an HD virtual aquarium. Research has shown that aquariums lower blood pressure, calm the mind, and help alleviate anxiety.



Each eSea unit features scenes of living underwater environments in real-time.

FEATURES

- Beautiful freshwater and saltwater sequences
- Exotic marine environments
- 5K source video
- · Unedited, real-time scenes
- Preloaded with 5 hours of therapeutic footage

866.759.3228



801 North 18th Street Post Office Box 1177 Fairfield, Iowa 52556

866.759.3228 641.472.1747

info@skyfactory.com www.skyfactory.com